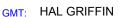


## MONTHLY MEMBERSHIP PROGRESS REPORT

District 2 T3

Results as of: 5/31/2016

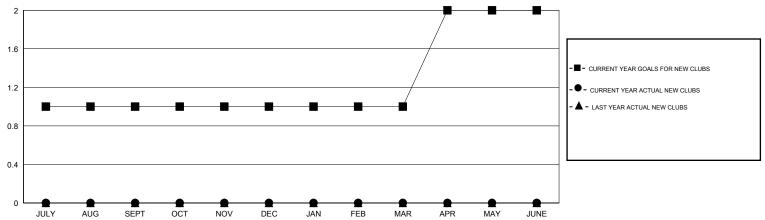


## **LOCATION TEXAS**

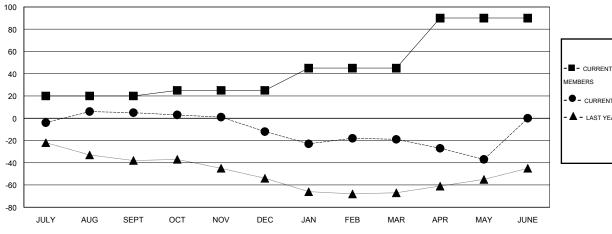
GMT CA 1

		Clubs			Members				
RESULTS FOR 2015-2016					RESULTS FOR 2015-2016				
QUARTER	NEW CLUB GOAL	NEW CLUBS	DROPPED CLUBS	NET GAIN/LOSS	QUARTER	NEW MEMBER GOAL	CHARTER AND NEW MEMBERS ADDED	DROPPED MEMBERS	NET GAIN/LOSS
JULY/AUG/SEPT	1	0	0	0	JULY/AUG/SEPT	20	27	22	5
OCT/NOV/DEC JAN/FEB/MAR	0	0	0 1	0 -1	OCT/NOV/DEC  JAN/FEB/MAR	5 20	17 28	34 35	-17 -7
APR/MAY/JUNE	1	0	0	0	APR/MAY/JUNE	45	15	33	-18

## GOALS AND ACTUAL NEW CLUBS CUMULATIVE







- ■ - CURRENT YEAR GOALS FOR NEW
MEMBERS
- ● - CURRENT YEAR ACTUAL MEMBERS

- ▲ - LAST YEAR ACTUAL MEMBERS

DROPPED CLUBS: 1	
DROPPED MEMBERS	
DECEASED	12
CLUB CANCELLED	5
OTHER	107
TOTAL	124

20 CLUBS OF 34 ADDED 1 OR MORE	GENDER DISTRIBUTION			
NEW MEMBERS	MALE	486 (61.36%)		
	FEMALE	306 (38.64%)		
CLICK HERE FOR HEALTH	FAMILY UNIT MEMBERS		102	

HEAD OF HOUSEHOLD

NON-HEAD OF HOUSEHOLD

48

54